

SEW DIGITAL HIGH VOLTAGE INSULATION TESTER

- Test insulation resistance up to $2 T\Omega$ (2000G Ω).
- Short-circuit current up to 5mA
- Microprocessor controlled.
- 30 insulation test voltages:

500V,	1kV,	1.5kV,	2kV,	2.5kV,	3kV,
3.5kV,	4kV,	4.5kV,	5kV,	5.5kV,	6kV,
6.5kV,	7kV,	7.5kV,	8kV,	8.5kV,	9kV,
9.5kV,	10kV,	10.5kV,	11kV,	11.5kV,	12kV,
12.5kV,	13kV,	13.5kV,	14kV,	14.5kV,	15kV

- AC/DC voltmeter (600V).
- PI (Polarization Index) indication.
- DAR (Dielectric Absorption ratio) indication.
- Auto-ranging on all insulation ranges.
- Backlight function.
- Bargraph indicates test voltage, rise and decay can be observed.
- Menu driven.
- Visual and audible warning if external voltage is present. (≥30Vac or ≥30Vdc)
- Auto-hold function to freeze the reading.
- Overload protection.
- Adjustment for testing time (duration):
 1~30 minutes
- Auto-off.
- Calendar.
- Optical USB to RS-232 data transmission.
- 200 measurement results can be saved in the memory and recalled on the display.
- Safety standard: EN 61010-1 CAT IV 600V

EN 61010-2-030 EN 61326-1

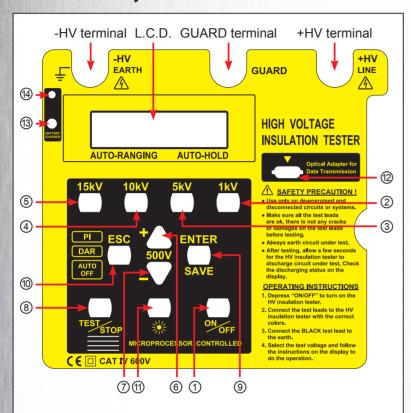
- Insulation test voltage up to 15kV.
- Test Insulation Resistance up to $2 T\Omega$ (2000G Ω).
- Short circuit current up to 5mA.



APPLICATIONS

For testing the insulation resistance of cables, motors, generators, transformers, insulators, high-pressure switches, wiring installations.....etc.

Instrument Layout



- ① Power ON/OFF button
- ② Insulation resistance test at 1kV button
- ③ Insulation resistance test at 5kV button
- 4 Insulation resistance test at 10kV button
- ⑤ Insulation resistance test at 15kV button
- ⑥ To add (+500V) button to the selected test voltage

- ⑦ To subtract (-500V) button to the selected test voltage
- ® TEST/STOP button
- ESC button
- 11) BACKLIT button
- CA-232 connection socket
- ® Battery-charge socket
- (4) Charge indicator

SPECIAL FUNCTIONS

Voltmeter

When testing insulation resistance while there is a presence of voltage (whether ACV or DCV) on the measured object, conventional insulation testers are highly susceptible to damage. With this new line of insulation testers, it has the ability to switch to voltage detection mode without damaging the instrument once it detects the presence of voltage. It will also display the voltage finding on the LCD screen. With this new and unique function, it will allow the user to safely rule out the possibility of any presence of voltage on the measured object prior to measuring its insulation.

DAR = Dielectric Absorption Ratio

The dielectric absorption ratio is the ratio of the insulation resistance measured at 1 min divided per the insulation resistance measured at 30 seconds. 30 seconds after starting a test, the tester will beep, indicating the operator that the resistance value measured at 30 seconds now has been saved internally. 1 minute after starting a test, the tester will beep again, indicating the user that the DAR result is now computed, and change the display format to now display the DAR result.

DAR: $\frac{1\text{-min insulation resistance}}{30\text{-sec insulation resistance}}$

PI = Polarization Index

The polarization index or PI is the ratio of the insulation resistance measured at 10 minutes divided per the insulation resistance measured at 1 minute.

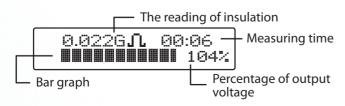
10 minutes after starting a test, the tester will beep again, indicating the user that the PI result is now computed, and change the display format to now display the PI result.

PI: 10-min insulation resistance

Lower insulation resistance tested takes longer test time, which would deteriorate the specimen. Thus, higher DAR or PI (as close to 1) would create better insulation grade of specimen.

Display

2 Lines x 16 characters, large intelligent LCD module.



SPECIFICATIONS

OI LUII IUAI IUNO				
Test voltage	From 500Vdc to 15kVdc Adjustable in 500V steps			
Preset buttons	1kV, 5kV, 10kV, 15kV			
Insulation resistance	70G Ω /0.5kV 70G Ω at 0.5kV~2T Ω at 15kV			
Accuracy	±(5%rdg+5dgt)			
Resolution	2GΩ: 0.001GΩ 20GΩ: 0.01GΩ 200GΩ: 0.1GΩ 2TΩ: 1GΩ			
Short circuit current	up to 5mA			
PI (Polarization Index)	√			
DAR (Dielectric Absorption Ratio)	√			
Voltmeter	ACV: 0~600V (50/60Hz) DCV: 0~600V Accuracy: ±(2.0%rdg+3dgt) Resolution: 1V			
Power source	Rechargeable battery			
Adapter	Input : 100-240V~, 0.4A ,50-60Hz Output : 24V 0.62A			
Dimensions	430(L) x 324(W) x 127(D)mm			
Weight	Approx: 5kg			
Accessories	Instruction manual Test leads (AL-58, AL-30AG,AL-30HB) Data transmission cable CA-232 Compact disk (CD) for PC interface Alligator clip (AL-23CA) Charger (CHA-7015) Test report			

Data Communication Function


- Downloading saved data to a PC.
- Transferring and showing real-time data to a PC.
- 200 measurement results can be saved in the memory and recalled on the display.

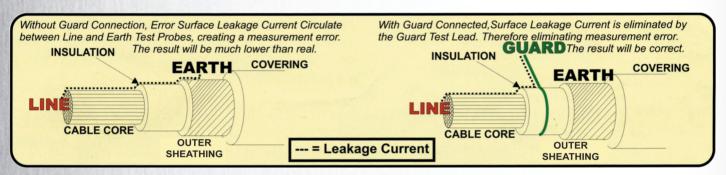




Measure the insulation of cable







Accessories



A complete set of accessories: H.V test leads (AL-30AG AL-30HB), Alligator clip (AL-23CA). H.V Line probe with (AL-58), Data transmission cabe (CA-232), Charger (CHA-7015), Compact disk(CD), Instruction manual, Test report.

